

Cue sheet

Welcome to Cuesheet, a performing arts guide published by the **Education Department** of the John F. Kennedy Center for the Performing Arts, Washington, DC. This Cuesheet contains activities and information to share with students before and after attending the performance of Guy **Davis: Stories and** Songs of the Blues. Teachers need not have a background in music to use this Cuesheet.

This Cuesheet contains

Four Teacher
Information Pages:

Introducing the Blues, page 2

Language and the Blues, page 3

Your Concert Experience, page 4

Meet the Blues, page 5

Three reproducible Student Activity Pages:

Blues Words, page 6

Blues Story, page 7

Being Part of the Audience, page 8

Select activities that best suit your needs and time constraints. Photocopy and distribute one page per student for each activity.

Introducing the Blues

At the concert, Guy Davis performs traditional blues music and stories. He plays the guitar and harmonica, old-time blues instruments. Introduce students to blues music's roots using Student Activity Page 5.

Activity:

Meet the Blues

Invite students to examine the pictures on Student Activity Page 5 as you read and discuss the following text.

Ask students to look at Picture 1. Read aloud:

"The blues is a style of music. African-Americans living in the southern United States created the blues over 100 years ago. Many people who created blues music lived in a region called the Mississippi Delta. Their music is sometimes called the Delta blues. Look at the map of the United States and find the Delta — the triangular-shaped region where the Mississippi River flows into the Gulf of Mexico."

Ask.

"Why is early blues music sometimes called the Delta blues?" (People living in the Mississippi Delta region created early blues music.)

Meet the Blues

1. The Unstissippi Delta—Birthelace of the Blues

2. Hard Times and Hard Work.

Ask students to look at Picture 2. Tell students:

"The oldest blues expressed hard times and suffering. People created blues musical styles while working hard. Early blues musicians made their own musical instruments because they could not afford to buy them.

Ask,

"What are the workers in Picture 2 doing?" (Picking cotton)

Ask,

"Why did early blues musicians make their own instruments?" (Instruments were too expensive.)

Ask students to look at Picture 3. Read:

"Guy Davis is a professional musician living in New York City. He studies to learn about blues styles of the past. We will hear Guy Davis play old-time blues music at the Kennedy Center."

Ask,

"What style of music does Guy Davis play?" (Old-time blues)

harmonica



Resources


Enjoy blues music with recordings by:

Blind Lemon Jefferson Lonnie Johnson Bessie Smith Muddy Waters

Read:

Jones, B. and Hawes, B.L. *Step It Down: Games, Plays, Songs, and Stories from the Afro-American Heritage*. New York: Harper and Row, 1972.

Silverman, Jerry. *Traditional Black Music: Children's Songs*. New York: Chelsea House Publishers, 1993.



Language and the Blues

Blues Words

At the concert, students hear words used in unfamiliar ways. Blues artists like to play with words. Introduce students to blues words. Ask students,

"What does it mean to feel blue?" (Feeling blue means feeling low or sad.)

Activity:

Feeling Blue

Materials Required: crayons or colored pencils, blank drawing paper

Invite students to draw a picture about a time when they felt blue.

Ask students,

"What did you do to stop feeling blue?"

Explain,

"When blues musicians feel blue, they sing and tell stories about how they feel."

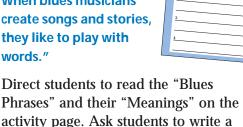
Activity:

Blues Words

Distribute reproducible Student Activity Page 6.

Tell students.

"When blues musicians create songs and stories, they like to play with words."



sentence using each blues phrase.



Blues Story

guitar

At the concert, Guy Davis tells stories and plays sound effects with his guitar and harmonica. Introduce students to sound effects with the story "Madison and the Pigs."

Activity:

Blues Story

Distribute reproducible Student Activity Page 7. Direct students to look at the "Sound Effects" key on the activity page. Tell students:

"We will create three different sound effects for the story, 'Madison and the Pigs.'"



Ask students to select one sound effect for each picture in the key. Tell students:

"Although the blues grew out of hard times and suffering, blues songs and stories are not always sad. Like the story 'Madison and the Pigs,' many blues songs are funny. Now I will read the story 'Madison and the Pigs.' Read along and create the sound effects we selected when you see them in the story."

Your Concert Experience

Going to the Kennedy Center

Tell students:

"Guy Davis: Stories and Songs of the Blues is performed at the Kennedy Center. The Kennedy Center was named to honor John F. Kennedy, who was President of the United States about 35 years ago. The Kennedy Center is a place where many people go to see and hear performances of dance, theater, or music. The Kennedy Center has six theaters. You will hear the concert in the Theater Lab.

When you enter the Kennedy Center you will walk into the Hall of States. It is called the Hall of States because flags of the 50 states and Washington, DC hang high above you. To get to the Theater Lab, you will ride inside a large elevator to the Kennedy Center's top floor. A large banner that says 'Theater Lab' hangs on the wall outside the theater. In the theater, an usher will direct you to your seats."



Activity:

Being Part of the Audience

Before the concert: To prepare students to participate in the concert, reproduce and read together reproducible Student Activity Page 8, "Being Part of the Audience."

<u>After the concert:</u> Lead students in a discussion about the concert and their role as audience members.

The Concert:

What instruments did you hear?

What parts of the concert did you like best?

What new things did you learn?

The Audience:

How did the audience know it was time for the concert to begin?

Did the audience quietly listen to the concert?

Did anyone make it difficult for you to pay attention to the concert? If so, what did that person do?

What would you tell other students to help them be good audience members?

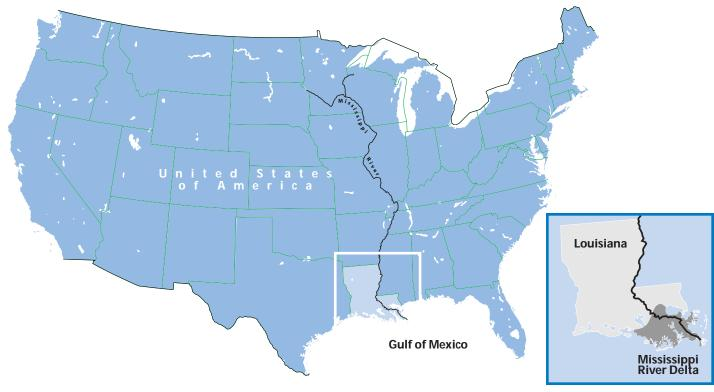
Activity:

Remembering the Concert

Invite students to draw a picture to remember the Kennedy Center or the concert.

Meet the Blues

1. The Mississippi Delta—Birthplace of the Blues







Blues Words

I'm in a blue mood.

I feel blue.

I've got the blues.

Blues Phrases Meanings

blue sad

high water flood

bone orchard graveyard

jelly bone jelly girlfriend

Write a sentence using each blues phrase.						
1.						
2.						
3.						
4.						


Blues Story



Sound 1
Madison calling the Pigs



Sound 2
Madison climbing a ladder



Sound 3
Pigs eating supper

Madison and the Pigs

Madison was a farmer who kept pigs in his yard. One evening he called the pigs to tell them to come home for supper. 1
But no pigs came.

He looked around and decided to call the pigs again. 1 Still, no pigs came.

Madison climbed to the top of the house. 2 When he was standing on the roof, he looked around. He saw the pigs at the edge of the farm, near the woods.

He called the pigs from the roof of the house. 1 He kept calling and calling.

1 Finally, the pigs began to come home.

That evening Madison had not just his pigs, but every pig in the county, eating supper in his yard. 3

Being Part of the Audience

Directions:

Use this key to read about going to a concert.









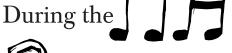


When you go to a _____, you are part of the 👸 is an important part of Before the

begins, the lights in the Theater Lab

dim and go out. At this time the








people in the



be able to





TITILI 1111111

The Kennedy Center

James A. Johnson Chairman

Lawrence J. Wilker President

Derek E. Gordon Vice President, Education

Cuesheet / Guy Davis: Stories and Songs of the Blues

Dawn Eddy Molloy Cuesheet Editor

Marcia Daft Writer

Paul Dupree Communications, San Francisco Design

Cuesheet is funded in part through the support of the U.S. Department of Education, The Kennedy Center Corporate Fund, and The Morris and Gwendolyn Cafritz Foundation. © 1998, The John F. Kennedy Center for the Performing Arts